COPYBOARD

This compact, light-weight and stylish Copyboard fits in any room.

Save your ideas and data anywhere.





















Save to the USB Memory stick

		Display window
		Save to USB Memor
	40	Print button
	0	Sheet Feed
USB Memory port	0	Power button

COPYBOARD

A new standard copyboard equipped with a handy built in printer and a USB interface for direct PC connectivity.

OPTIONS Stand Kit CR-5-T, Partition Hanger Kit





















		BF-041S	BF-041W	CR-5	
BOARD	Board Surface Panel	W1300 x H920mm(51.2 x 36.2 inches)	W1800 x H920mm(70.7 x 36.2 inches)	W 1000 x H 610 mm (39.4 x 24.0 inches)	
	Effective Reading Area	W1240 x H880mm(48.8 x 34.6 inches)	W1740 x H880mm(68.5 x 34.6 inches)	W 990 x H 600 mm (39.0 x 23.6 inches)	
	Number of Pages	2		2	
Sheet Driving Method		Motorized / Manual		Motorized / Manual	
	Ruled Lines	50 mm (2 inches) Squares		34 mm (2 inches) Squares	
Writing Instruments Reading Method		Dry Erase Whiteboard Markers (Black/Red/Blue)		Dry Erase Whiteboard Markers (Black/Red/Blue/Green)	
		CCD Optical Sensor (RGB LED)		CIS(ContactImageSensor)	
	USB Port	Lower Part of Board	I: B-Type 1Port (for PC)	2 Ports Lower Part of Board:B-Type 1Port (for PC) Control Panel:A-Type 1Port (for USB Flash Memory / Printer)	
PRINTER	Compatible Printers(Subject to printer models)*1	-		Inkjet (HP PCL3e/LexmarkZ1320)	
	Paper	Themal Printer		A4-size(210x297 mm) / Letter-size (8.5 x 11 inches) Plain Paper	
	Colors	Monochrome		Color or Monochrome	
	Print Density	-		300dpi	
	Interface	-		USB1.1or USB2.0 Full-speed Mode*2	
EXTERNAL MEMORY	Туре	-		USB Flash Memory*3	
	File Format	-		JPEG and PNG Format	
PC CONNECTIVITY	Interface	-		USB1.1or USB2.0 Full-speed Mode*2	
	File Format	÷		JPEG and PNG Format	
	Supported OS	Microsoft Windows 2000 Professional (Service Pack 4 or Later) / Windows XP (Hom		lome Edition/Professional Edition Service Pack 2 or Later) / Windows Vista (32bit)	
OPERATING CONDITIONS	Temperature	10 - 35 °C		(Operation)	
	Humidity	30 - 85 % (No condensation)			
POWER SUPPLY	Power Source	100-120 V 220-240 V*4, 50-60 Hz		AC Power 100-240 V, 50-60 Hz	
	Power Consumption	60 W (Standby), 120 W (Operation)		5 W or less (Standby), 5 W (Power-on), 12 W (Operation)	
DIMENSIONS		W1470 x D600 x H1885mm	W1970 x D600 x H1885mm	W1143 x D63 x H688mm	
		W57.9 x D23.6 x H74.2 inches	W77.6 x D23.6 x H74.2 inches	W57.9 x D2.5 x H27.1 inches	
WEIGHT		37 kg / 81.6 lb	43 kg / 94.8 lb	8.5 kg (Not Including Marker tray and AC adapter) / 18.75 lb	

CD-ROM (TWAIN Driver, USB Driver, Setup Utility, PLUS Image Viewer, User's Manual (PDF)

Markers (Black, Red, Blue), Eraser, USB Cable (3 m Length),

hermal print Paper (30m / 98ft), User's Manual, Assembly Set-up Manual, Quick Guide,

INSTALLATION

PLUS Vision Corp. Inagi Office 1033-1, Oshitate, Inagi-shi, Tokyo 206-0811, JAPAN www.plus-vision.com e-mail: plusvision@plus.co.jp TEL: +81-(0)42-370-8216 FAX: +81-(0)42-370-8226 Specifications are subject to change without notice

Printed in Japan V-020 0901R

Markers (Black, Red. Blue, Green), Eraser, AC Power Adaptor, USB Cable (3 m Length)

PLUS Vision Corp. **Products Catalog**





205 Westwood Ave, Long Branch, NJ 07740 Phone: 866-94 BOARDS (26273) / (732)-222-1511 Fax: (732)-222-7088 | E-mail: sales@touchboards.com

PLUS



COPYBOARD M-12 SERIES

CAPTUREBOARD

COPYBOARD BF-041 SERIES



PLUS copyboards are easy to use and easy on the environment as well.

PLUS TOOLBOX

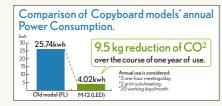
The Toolbox is the integrated software that enables Plug & Play communication between the Copyboard and the PC. It is also used to establish the setting of various features of the Copyboard and Captureboard. You can set Security, Header & Footer and undate the Firmware etc.





LED Light Source

LEDs have been newly adopted for use in the scanning light source, replacing previous Fluorescent Lamp or Cold Cathode Fluorescent Lamp-CCFL. Because of this, power consumption has been decreased to 1/6 of that of the older model.



File Formats

You can choose among 3 image file formats; JPEG, PNG







Erase Reminder

Reminds you to erase the writings & drawings which may have been inadvertently left on the scrolled surface of the Copyboard This feature enhances information security by reminding you to erase the proprietary writings/drawings on the scrolled surface of the Copyboard that may be otherwise read by a third party.

Color Mode Restriction

When this feature is set, the "Color" button is disabled. Only monochrome printing and saving are available.



Cable Management

The AC adapter and printer cable can be concealed from view. Integrated wiring results in a clean and well organized

Explanation of Icons that represent features





These icons represent the Type of board.





Stand Type for room to room mobile use or Wall-mount Type for fixed installation and space-saving.





You can choose Color printer or Monochrome printer.



When this feature is set, the "Color" button is disabled allowing the users to print and save in monochrome only.



The Firmware can be easily updated by the user. (Update software can be downloaded from PLUS Vision web site.)





Models consist of the standard 2-surface type or the 5-surface type (4 writing surfaces + 1 projector screen).







3 sizes of Copyboard are available to suit any customer requirement.



USB port for instantly saving to a USB Memory stick.



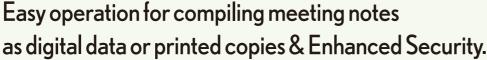
Allows the Copyboard to be set so that proprietary information cannot be leaked.

(To enable this feature, customer registration from the PLUS Vision Web page is required.)

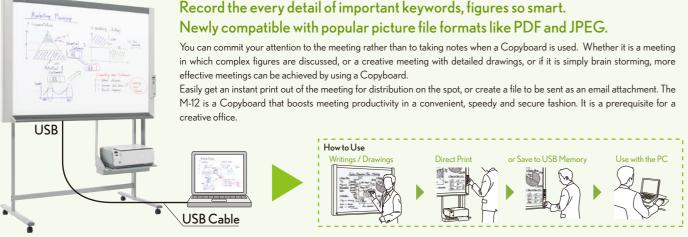


You can insert information such as company logos, as well as add a Time/Day Stamp in the header and footer area of your documents.

Easy operation for compiling meeting notes as digital data or printed copies & Enhanced Security.









*Scanning starts with the push of a button Saving images or creating instant prints is just a button-push

*LED Light Source=

Low Power Consumption and Quick Start The adoption of an LED light source provides for environmentally friendly low power consumption and quicker start time than that of the previous models which employed a fluorescent light source.

Reminds you to erase the writings & drawings which may have been inadvertently left on the surface of the Copyboard.

*USB Memory compatible

 $USB\ memory\ port\ is\ located\ under\ the\ control\ panel.\ 1GB\ USB\ memory\ can\ save\ up\ to\ 4800\ pictures\ of\ the\ drawings\ /\ writings.$

*Printer Settings

*Color Mode Restriction

You can set the paper size, Time Day Stamp, Header & Footer from the PC.

Color print and color image saving can be disabled.

(When this feature is activated, the "Color" print button does not

It is very easy to connect the Copyboard to your PC via a USB cable connected to the USB port on the bottom of the main unit. settings and save images.

*3 digital file formats

You can choose among PNG, PDF and JPEG to save the digital data.

*Enhanced Security

The ability to save data to a USB memory stick and/or to the PC can be disabled by changing the Security setting through a PC.
*To use this feature, it is necessary to register from PLUS Vision web site.































Usage

Save to the USB Memory



*One push of the button starts scanning This simple operation is all that is needed to save the writing and drawings on the board as a digital file or print out.

*LED Lighting System - Environmentally Friendly & Quick Start By utilizing an energy efficient RGB LED Lighting Syst

power consumption has been decreased to 1/6 of that of the previous model. Comparison of Copyboard models' Annual Power Consumption



Reminds you to erase the writings & drawings which may have been inadvertently left on the scrolled surface of the Copyboard. This feature enhances information security reminding you to erase the proprietary writings/drawings on the scrolled surface of the Copyboard that may be read by a third party.



2 Save to the PC



USB memory port is located at the bottom of the control panel. When done writing on the sheet of the Copyboard, the user can save the information to USB memory stick and the quickly continue their presentation without breaking the rhythm of the meeting.

*Enhanced PC connectivity

It is very easy to connect the Copyboard to your PC via a USB cable connected. The user can control the Copyboard from the PC, change the settings and save images

*The digital file formats

Choose among JPEG, PNG and JPEG PNG PDF PDF for saving the digital data.



The ability to save data to a USB memory stick and/or to a PC can be changed by accessing the Security setting through a PC. The setting can be locked by use of a passwor

*USB Memory is not an included accessory.
*One sheet surface of data, in color, is approx.200KB. Save around 4,500 file onto a 1GB USB memory stick.

Print out directly from the on-board printer



*Color/Monochrome print With the push of a button, you can sele either beautiful color prints or cost-saving monochrome prints.



*Color Mode Restriction Color print and color image saving can be disabled.



*Print Setting

You can set the paper size, Time Day Stamp Header & Footer from the PC. Hardcopy paper prints help when organizing and





Multi-panels model

M-125S



M-12W : W1800 x H920mi



Standard Panel model



M-12S size: W1300 x H920mi



Wall-mount without printer

Spec					
		M-12S	M-12W	M-125	
BOARD	Board Surface Panel	W 1300 x H 920 mm (51.2 x 36.2 inches)	W 1800 x H920 mm (70.9 x 36.2 inches)	W 1300 x H 920 mm (51.2 x 36.2 inches)	
	Effective Reading Area	W 1280 x H 900 mm (50.4 x 35.4 inches)	W 1780 x H900 mm (70.1 x 35.4 inches)	W 1280 x H 900 mm (50.4 x 35.4 inches)	
	Number of Pages	2		4 + 1 Projection Screen	
	Sheet Driving Method	Motorized / Manual		Motorized	
	Ruled Lines	50 mm (2 inches) Squares			
	Writing Instruments	Dry Erase Whiteboard Markers (Black/Red/Blue/Green)			
	Reading Method	CCD Optical Sensor (RGB LED)			
	USB Port	3 Ports Lower Part of Board: A-Type 1Port (for Printer), B-Type 1Port (for PC) Control Panel: A-Type 1Port (for USB Flash Memory)			
PRINTER	Compatible Printers(Subject to printer models)*1	ters(Subject to printer models)*1 Inkjet (HP PCL3e/PCL 3 GUI/LIDIL, LEXMARK Z2300/2320, EPSON Proprietary Language Compatible) Laser (SAMSUNG Printer Lang			
	Paper	A4-size(210 x 297 mm) / Letter-size (8.5 x 11 inches) Plain Paper			
	Colors	Color or Monochrome			
	Print Density	300dpi			
	Interface				
EXTERNAL MEMORY	Туре	USB Flash Memory*3			
	File Format	JPEG PNG and PDF Format			
PC CONNECTIVITY	Interface	USB1.1or USB2.0 Full-speed Mode* ²			
	File Format	JPEG PNG and PDF Format			
	Supported OS	Microsoft Windows 2000 Professional (Service Pack 4 or Later) / Windows XP (Home Edition/Professional Edition Service Pack 2 or Later) / Windows Vista (32bit)			
OPERATING CONDITIONS	Temperature	10 - 35 °C (Operation)			
	Humidity	30 - 85 % (No condensation)			
POWER SUPPLY	Power Source	AC Power 100-240 V, 50-60 Hz			
	Power Consumption	5 W or less (Standby), 5 W (Power-on), 40 W (Operation)			
DIMENSIONS	Outer Dimensions with Stand*4 (Max.)	W 1470 x D 700 x H 1970 mm	W 1970 x D 700 x H 1970 mm	W 1470 x D 700 x H 1970 mm	
		W 57.9 x D 27.6 x H 77.6 inches	W 77.6 x D 27.6 x H 77.6 inches	W 57.9 x D 27.6 x H 77.6 inches	
WEIGHT		41 kg / 90.4 lb	45 kg / 99.2 lb	45 kg / 99.2 lb	
INSTALLATION		Stand / Wall-Mount			
ACCESSORIES		Markers (Black, Red, Blue, Green), Eraser, AC Power Adaptor, USB Cable (3 m Length), User's Manual, Assembly Set-up Manual,			
		Quick Guide, CD-ROM (TWAIN Driver, User's Manual (PDF), PLUS TOOLBOX Software), Printer Table, Wall Mounting Brackets.			

*1: A printer is not included. Printer must be purchased separately. Printer language compatibility does not ensure the printer connectivity. Be sure to ask your local dealers for compatible printer before purchase. *2: Not correspond to USB2.0 High-speed. *3: A USB Flash Memory is not included. *4: The height is adjustable at 1770, 1870, and 1970 mm (69.7, 73.6 and 77.6 inches).

CAPTUREBOARD

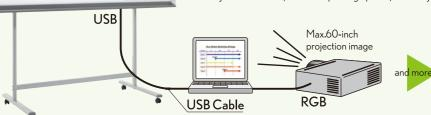
Write over the projected image, then combine and save to a PC.

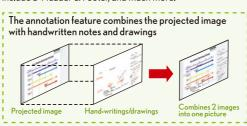




The projected image and all of the important comments are combined and saved to a PC. The C-12 invigorates presentations and adds value to any meeting in which a projected image is discussed.

The Captureboard has been developed to make meetings more productive for users who want to annotate over the image projected on the screen. The audience can concentrate on the meeting while the presenter adds notes and comments directly over the projected image, to then be saved together in one file. The new Capturboard C-12 has added improvements including security enhancements, increased printing options, the ability to include a Header & Footer, and much more.





*Printer Settings

*Color Mode Restriction

Color print and color image saving can be disabled.

(When this feature is activated, the "Color" print button does not

Footer from the PC.



*Scanning starts with the push of a button Saving images or creating instant prints is just a button-push

Scan

*LED Light Source= Low Power Consumption and Quick Start

The adoption of an LED light source provides for environmentally friendly low power consumption and quicker start time than that of the previous models which employed a fluorescent light source.

*Erase Reminder

Reminds you to erase the writings & drawings which may have been inadvertently left on the surface of the Copyboard.

*USB Memory compatible

USB memory port is located under the control panel 1GB USB memory can save up to 4800 pictures of the drawings / writings.

*Enhanced PC connectivity

It is very easy to connect the Copyboard to your PC via a USB cable connected to the USB port on the bottom of the main unit. The user can control the Copyboard from the PC, change the

*3 digital file formats

You can choose among PNG, PDF and JPEG to save the digital data.

*Enhanced Security

The ability to save data to a USB memory stick and/or to the PC can be disabled by changing the Security setting through a PC. arv to register from PLUS Vision web site























Usage

Meetings with the active exchange of ideas. The annotation feature makes for truly productive meetings.



*The Captureboard's scroll sheet surface is designed to minimize projector glare, called a "hot spot," while maintaining writing/drawing performance.



Save the projected image combined with the annotations.



*Select JPEG, PDF or PNG as a digital file format.



Sheet scroll icon. (The projected image does not scroll)







The annotated image appears when using the dedicated software on the PC. Enhance your presentation using the annotated data.



*Works well with MicroSoft Exel,Word and PowerPoint!









Lineup







C-12 Wall Mount Board size: W1800 x H920mm :W1300 x H920mm



C-12 Wide Panel Model



Board size: W1300 x H920mr

Consumables

Please use the Dedicatid Eraser and Markers to maintain the maximum writing / erasing performance.

Dedicated Eraser







*Alcohol-based ink

Spec					
		C-12S	C-12W		
BOARD	Board Surface Panel	W 1300 x H 920 mm (51.2 x 36.2 inches)	W 1800 x H 920 mm (70.9 x 36.2 inches)		
	Effective Reading Area	W 1280 x H 900 mm (50.4 x 35.4 inches)	W 1780 x H 900 mm (70.1 x 35.4 inches)		
	Number of Pages	2			
	Sheet Driving Method	Motorized			
	Ruled Lines	-			
	Writing Instruments	Dry Erase Write board Markers (Black/Red/Blue/Green)			
	Reading Method	CCD Optical Sensor (RGB LED)			
	USB Port	3 Ports Lower Part of Board: A-Type 1Port (for Printer), B-Type 1Port (for PC) Control Panel: A-Type 1Port (for USB Flash Memory)			
PRINTER	Compatible Printers(Subject to printer models)*1	dels)*1 Inkjet (HP PCL3e/PCL 3 GUI/LIDIL, LEXMARK Z2300/2320, EPSON Proprietary Language Compatible) Laser (SAMSUNG Printer Language Compatible)			
	Paper	A4-size(210 x 297 mm) / Letter-size (8.5 x 11 inches) Plain Paper			
	Colors	Color or Monochrome			
	Print Density	300dpi			
	Interface	USB1.1or USB2.0 Full-speed Mode*2			
EXTERNAL MEMORY	Type	USB Flash Memory⁺ ³			
	File Format	JPEG PNG and PDF Format			
PC CONNECTIVITY	Interface	USB1.1or USB2.0 Full-speed Mode*2			
	File Format	JPEG PNG and PDF Format			
	Supported OS	Microsoft Windows 2000 Professional (Service Pack 4 or Later) / Windows XP (Home Edition/Professional Edition Service Pack 2 or Later) / Windows Vista (32bit)			
OPERATING CONDITIONS	Temperature	10 - 35 °C (Operation)			
	Humidity	30 - 85% (No condensation)			
POWER SUPPLY	Power Source	AC Power 100-240 V, 50-60 Hz			
	Power Consumption	5W or less (Standby), 5W(Power-on), 40W(Operation)			
DIMENSIONS	Outer Dimensions with Stand*4 (Max.)	W 1470 x D 700 x H 1970 mm W 1970 x D 700 x H 1970 mm			
		W 57.9 x D 27.6 x H 77.6 inches	W 77.6 x D 27.6 x H 77.6 inches		
WEIGHT		41 kg / 90.4 lb 45 kg / 99.2 lb			
INSTALLATION		Stand / Wall-Mount			
ACCESSORIES		Markers (Black, Red, Blue, Green), Eraser, AC Power Adaptor, USB Cable (3 m Length), User's Manual, Assembly Set-up Manual,			
		Quick Guide, CD-ROM (TWAIN Driver, User's Manual (PDF), PLUS TOOLBOX Software), Printer Table, Wall Mounting Brackets.			

^{11:} A printer is not included. Printer must be purchased separately. Printer language compatibility does not ensure the printer connectivity. Be sure to ask your local dealers for compatible printer before purchase. 12: Not correspond to USB2.0 High-speed. *3: A USB Flash Memory is not included. *4: The height is adjustable at 1770, 1870, and 1970 mm (69.7, 73.6 and 77.6 inches)